Assessing the impact of weather forecast uncertainties in crop water stress model predictions

Bachar Tarraf* François Brun Laure Raynaud Sébastien Roux

ACTA - The French Agricultural institutes

Centre national de recherches météorologiques (CNRM)

June 7. 2023





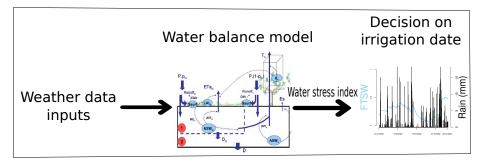




- Show the advantage of using ensemble forecasts in irrigation Decision Support Tools (DSTs) in comparison with other used approach
- Show how can we enhance ensemble predictions ? (Post-processing)
- Discuss other possible sources of prediction uncertainties and quantifying it (sensitivity analysis)

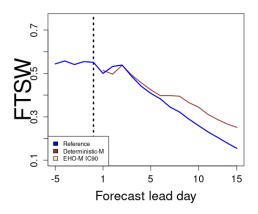
Context: Irrigation management using decision support tools (DSTs)

• Crop water stress DSTs are real-time models that compute a water stress index of the crop using weather data.



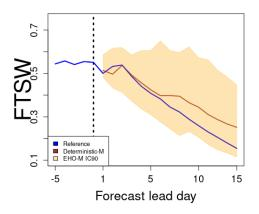
State of the art in the usage of irrigation DSTs

- Without uncertainty information: based on deterministic weather forecasts (i.e single value weather forecast)
- With uncertainty information: using ensemble of historical weather data (accounts for uncertainty but has drawbacks).



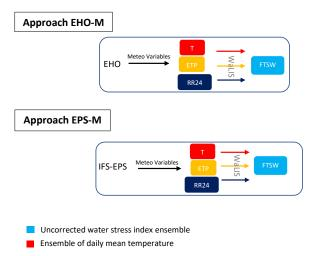
State of the art in the usage of irrigation DSTs

- Without uncertainty information: based on deterministic weather forecasts (i.e single value weather forecast)
- With uncertainty information: using ensemble of historical weather data (accounts for uncertainty but has drawbacks).



Objective 1: Advantage of using ensemble predictions

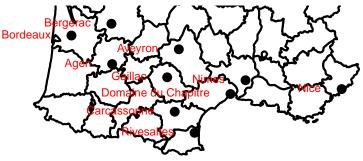
 Introduce the use of ensemble prevision (IFS-EPS) in irrigation DSTs and compare its perfromance to ensemble of historical observations (EHO)



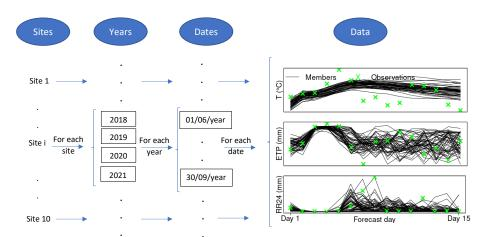
Ensemble of daily total evapotranspiration

Materials

- Numerical weather predictions used is **IFS-EPS** (zone: World, validity period: 15 days, size: 51 members, horizontal resolution: 18Km, initialization: 00:00 UTC)
- Ensemble of historical weather observation used: 12 years of prior observations for the desired period
- WaLIS water balance model (developed by Inrae and IFV) for vines irrigation
- Summer period (June to September), years 2018-2019-2020-2021
- 10 sites in the south of France

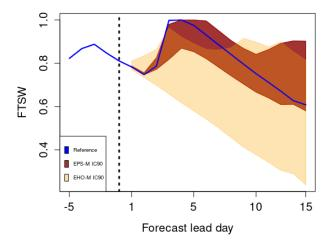


Materials: Weather Data Base



• Same for EHO but with 12 member ensemble consisted of the observation of the 12 previous years

Results: comparison approach EHO-M vs approach IFS-EPS-M (particular case)

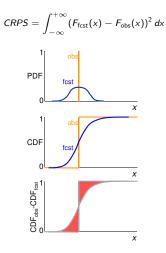


Site: Aveyron

How to evaluate the performance of an ensemble prevision ?

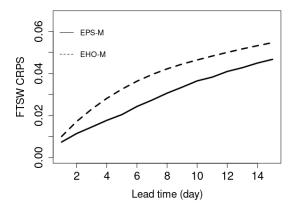
Many characteristics: Accuracy, reliability, sharpness etc ...

Scores: many scores ! In this study we use the continuous ranked probability score (CRPS):



N.B: In our case the obs is the stress index computed by running the DST using the observation of the meteo variables.

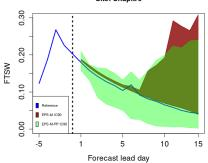
Results: comparison approach EHO-M vs approach IFS-EPS-M (Generalization)



Conclusion (objective 1): The use of ensemble prevision in irrigation DSTs has better performance in comparison with the use of historical weather observations.

Ensemble prediction are not perfect and need sometimes post-processing

- Existence of systematic bias error in the prediction sometimes
- Dispersion error in the ensemble sometimes

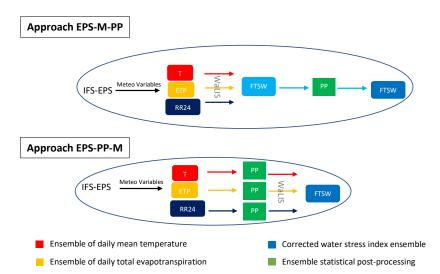


Site: Chapitre

• Statistical post-processing methods to address these issues

Objective 2: Enhance ensemble predictions using Post-Processing techniques

Investigate the effect of two post-processing approaches (Approach IFS-EPS-M-PP vs Approach IFS-EPS-PP-M).



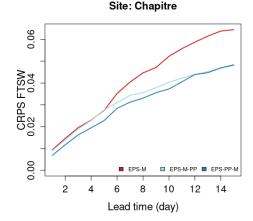
EMOS method for post-processing of ensemble prevision

Let $X_1, X_2, ..., X_N$ be the members of the ensemble X.

- Assumption on the distribution of the ensemble to post-treat (e.g normal distribution).
- Fit the parameters of predictive distribution $N(a + b\overline{X}, c + dV(X))$ by minimizing the CRPS on a training data set.
- Usually the training data set is a moving window consisting in T training days before the day J of the prevision to post-treat.

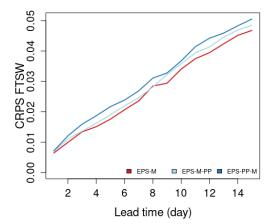
Results (Post-processing EMOS)

- 4 out of 10 tested sites shows improvement in CRPS after Post-Processing
- $\bullet\,$ Improvement becomes significant starting lead ~ 5
- Generally, no significant difference between the two post-processing approaches



Results (Post-processing EMOS)

• 6 out of 10 tested sites: raw ensembles as good as or better than post-processed ones



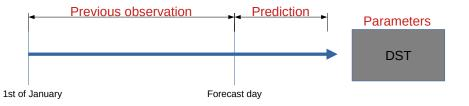
Site: Bordeaux

- Post-processing of ensemble water stress index could show improvement in ensemble previsions locally in some sites.
- Globally on all sites post-processing the water stress index ensemble prevision could improve the predictions by reducing the dispersion error and the bias.
- No advantage in post-processing directly the water stress index (more computationally expensive in operational use).

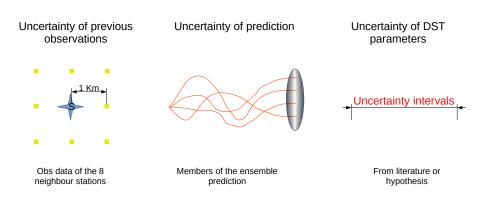
Perspectives (Objective 3):

• Evaluate and compare the different sources of uncertainty (DST Parameters vs Prior weather Observations vs Forecast).

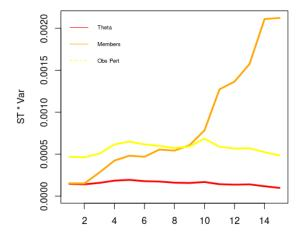
Sources of uncertainty



Perspectives (methods):



Perspectives (Preliminary results using Sobol indices):



Day